

C5 SERIES AV CREDENZA RACK

Perfect for conference rooms, huddle spaces & classrooms the C5 is available in pre-configured models or customize your own.



FEATURES

- Frame to Furniture[™] design complements an integrator's installation workflow and creates an environment for an optimized AV system
- Fully assembled frames ship separately from furniture-grade woodkit
- Integrated, thermostatically controlled cooling quietly protects electronics from over-heating
- Available in 1, 2 and 3 bay models and three depths (22", 27" and 31")
- Unique design allows woodkit panels to be replaced quickly and easily
- Available in Moderno, Sota and Klasik Styles
- Standard finishes available: Veneer and High Pressure Laminate materials

C5 SERIES AV CREDENZA RACK



OPTIONS

- Shelf System insert shall be model # C5-SH-SYS_ (refer to chart)
- Flip up side shelf shall be model # C5-__FS__-_ (refer to chart)
- Slide out rotating rack bay shall have 12 rackspaces and be model C5D-SRSR12
- Adjustable Rail Bracket shall be model # C5-ARB.
- 1 bay rear door extender kit shall be model # C5-EXT-3
- Cable grommet shall be model # C5-CG-
- Display mounts shall be part # C5-2731-__D_-XX (XX = 62 or 75)
- Millwork kit shall be C5-MK__(frame depth 22, 27, 31)-___ (number of bays - 1,2,3)

SPECIFICATIONS

EIA Compliant 19" A/V Credenza Rack shall be Middle Atlantic Products model # C5FF -(refer to chart). Credenza Rack shall be available in 1, 2 or 3 bay configurations. Overall dimensions shall be 31-1/4" H x_W" x ___" D (refer to chart). Usable height shall be 14 rackspaces per bay. Rack frames shall ship fully assembled and be constructed of steel. Total weight capacity with Middle Atlantic finishing kit shall be Ibs. Total weight capacity of the frame only (must take into account the weight of the customer supplied finishing kit) shall be ____ lbs. Each rack bay shall come equipped with 2 pairs of 11-gauge steel rackrail tapped with 10-32 mounting holes in universal EIA spacing, black e-coat finish and numbered rackspaces. Credenza rack shall have one 50 CFM thermostatically controlled proportional speed blower per bay. Exhaust air shall exit the front of the credenza for unrestricted air flow. Thermostatically controlled fans shall be powered on at 87 F and turn off at 85 F. Credenza rack shall require vent panel, model # C5-VENT_-_ (refer to chart) and have venting on the top and bottom of the face of the rack. Credenza rack shall include two adjustable side mounted horizontal lacing bars for enhanced cable management. Credenza rack shall have a steel rear access panel. Credenza rack shall be finished in a durable black powder coat. Top, sides, and front doors shall ship separately from rack frame and be model # C5 K - DX. Top shall be constructed of 1-1/8" OR 1" thick triple refined MDF or Particle Board, sides shall be constructed of "OR1" thick triple refined MDF or particle board, front doors shall be constructed of 3/4" thick triple refined MDF. Top, sides and front doors shall be available in a Moderno, Sota or Klasik styles (refer to chart). Front doors shall be solid or plexi (refer to chart). Top, sides and front doors shall be available in Veneer or High Pressure Laminate materials, visit legrandav.com for list of available finishes. Credenza rack shall include 4 fine floor casters. Credenza rack shall be GREENGUARD Gold Certified with the exception of Veneer fishes, which shall be GREENGUARD Certified. Credenza rack shall be manufactured by an ISO 9001 and ISO 14001 registered company. Credenza Rack frame shall be warrantied to be free from defects in material or workmanship under normal use and conditions for the lifetime of the rack, fans shall be warrantied for a period of three years and wood panels shall be warrantied for a period of 7 years.

EIA/TIA COMPLIANT



BASIC DIMENSIONS

MIDDLE

24.74 [628]

1) ALL DIMENSIONS SHOWN IN FORMAT: INCHES [MILLIMETERS]

CUT OUT FOR TABLETOP BOX-

AIR VENT PANEL, REQUIRED FOR INSTALLATION SEE NEXT PAGE FOR

- 2) AMPERAGE IS BASED ON ACTUAL AMPERAGE RATINGS, NOT ON NAMEPLATE RATINGS, WHICH HAVE BEEN PROVEN TO VARY SIGNIFICANTLY
- 3) IDEAL MAX. TEMP. CHANGE 15° F BASED ON AN AMBIENT ROOM TEMP. OF 70°F

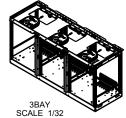
 4) THIS DATA IS MADE ASSUMING THAT THE CREDENZA IS
- PLACED AGAINST A WALL IN A ROOM
- 5) 1 POWER SUPPLY PER FRAME WITH 68 [1727] LONG CORD 6) FRONT AND REAR STABILIZING FEET INCLUDED ONLY ON 22" DEEP MODELS (SEE DETAIL A)
- 7) RATED WEIGHT CAPACITY IS WITH MAP WOODKIT 22" DEEP MODELS RATED FOR MAX. 250LBS ON TOP, 250LBS INSIDE 27" AND 31" MODELS RATED FOR MAX. 350LBS ON TOP. 250LBS INSIDE
- 8) TOTAL WEIGHT CAPACITY INCLUDES USER-PROVIDED WOODKIT

	COOLING CAPABILITIES						
THERMAL LOAD C5-FF22-1 C5-FF27-1 / IC5-FF31-1							
0.8A-100W	3.3	1.8	1.3				
1.7A-200W	7.4	4.6	3.7				
2.5A-300W	9.9	6.5	4.7				
3.3A-400W	14.5	7.2	5.3				
4.2A-500W	17.8	10.0	7.8				
5.0A-600W	21.2	11.3	9.0				
5.8A-700W	25.8	14.5	10.1				
6.7A-800W	26.6	15.0	12.2				
7.5A-900W	31.5	17.7	13.3				
8.A-1000W	33.3	19.5	15.6				



SCALE 1/32





SEE TABLE FOR CUT OUT SIZE

TOP VIEW

MODEL NUMBERS

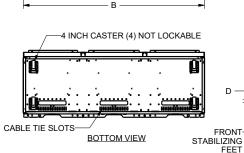
50 CFM BLOWER PER BAY (1 RELOCATABLE TEMPERATURE SENSOR PER FRAME)

14 SPACE REMOVABLE

FRONT RACK RAIL

FRAME PART NUMBER	"A" DEPTH	"B" WIDTH	"C" USEABLE DEPTH	"D" CLEARANCE	CUT OUT SIZE	CUT OUT QTY	DBA	FAN FREE AIR RATED CFM	ACTUAL INSTALLED CFM	RATED WEIGHT CAPACITY	TOTAL WEIGHT CAPACITY
C5-FF22-1	19.67 [500]	21.05 [535]	15.48 [393]	.15 [4]	3.13 [80] X 17.05 [433]	1	33	50	46	500LBS/227KG	550LBS/250KG
C5-FF22-2	19.67 [500]	43.39 [1102]	15.48 [393]	.15 [4]	3.13 [80] X 39.39 [1001]	1	34	100	91	500LBS/227KG	550LBS/250KG
C5-FF22-3	19.67 [500]	65.75 [1670]	15.48 [393]	.15 [4]	3.13 [80] X 14.00 [356]	3	36	150	138	500LBS/227KG	550LBS/250KG
C5-FF27-1	24.27 [616]	21.05 [535]	20.08 [510]	1.00 [25]	7.75 [197] X 17.05 [433]	1	33	50	46	600LBS/273KG	800LBS/363KG
C5-FF27-2	24.27 [616]	43.39 [1102]	20.08 [510]	1.00 [25]	7.75 [197] X 39.39 [1001]	1	34	100	91	600LBS/273KG	800LBS/363KG
C5-FF27-3	24.27 [616]	65.75 [1670]	20.08 [510]	1.00 [25]	7.75 [197] X 14.00 [356]	3	36	150	138	600LBS/273KG	800LBS/363KG
C5-FF31-1	28.13 [714]	21.05 [535]	23.94 [608]	1.00 [25]	10.00 [254] X 17.05 [433]	1	33	50	46	600LBS/273KG	800LBS/363KG
C5-FF31-2	28.13 [714]	43.39 [1102]	23.94 [608]	1.00 [25]	10.00 [254] X 39.39 [1001]	1	34	100	91	600LBS/273KG	800LBS/363KG
C5-FF31-3	28.13 [714]	65.75 [1670]	23.94 [608]	1.00 [25]	10.00 [254] X 14.00 [356]	3	36	150	138	600LBS/273KG	800LBS/363KG

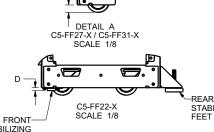
*SEE NOTES 7 AND 8

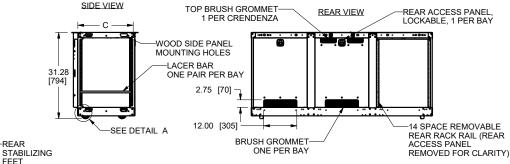


FRONT VIEW

19.60

[498]



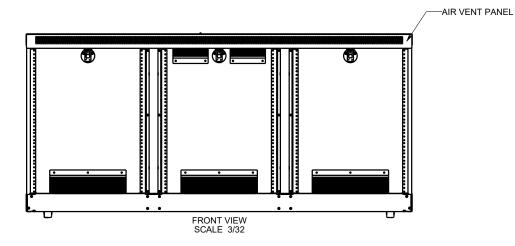


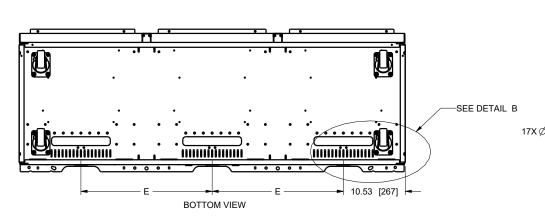
BASIC DIMENSIONS



ES:

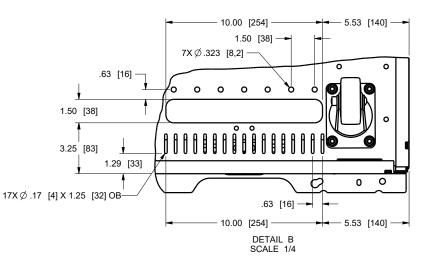
.L DIMENSIONS SHOWN IN FORMAT:
CHES [MILLIMETERS]
R VENT PANEL IS REMOVABLE AND OFFERED IN
FFERENT COLORS, REQUIRED FOR INSTALLATION





	COLOR CODE				
WH WHITE					
:	SM	SILVER METALLIC			
BK FLAT BLACK					

FRAME PART NUMBER	"E" CENTER DISTANCE	AIR VENT PART NUMBER
C5-FF22-1		
C5-FF27-1	NA	C5-VENT1-WH C5-VENT1-SM C5-VENT1-BK
C5-FF31-1		
C5-FF22-2		
C5-FF27-2	22.35 [568]	C5-VENT2-WH C5-VENT2-SM C5-VENT2-BK
C5-FF31-2		
C5-FF22-3		
C5-FF27-3	22.35 [568]	C5-VENT3-WH C5-VENT3-SM C5-VENT3-BK
C5-FF31-3		



C5 SERIES SOTA STYLE

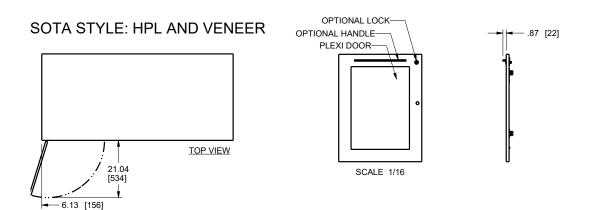
BASIC DIMENSIONS

-TOP

1" THICK

FRONT VIEW





MAGNETIC TOUCH LATCH-

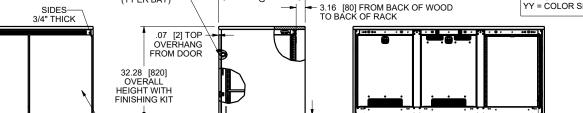
(1 PER BAY)

FRONT DOOR

3/4" THICK

FINISHING KIT	DOOR	"F"	"G"	COMPATIBLE		
NUMBER	TYPE	WIDTH	DEPTH	WITH		
C5K1C1SSXYY	SOLID	22.8 [580]	21.9 [557]	C5-FF22-1		
C5K2C1SSXYY	SOLID	45.1 [1146]	21.9 [557]	C5-FF22-2		
C5K3C1SSXYY	SOLID	67.5 [1715]	21.9 [557]	C5-FF22-3		
C5K1A1SPXYY	PLEXI	22 0 [E00]	26 6 [676]	C5-FF27-1		
C5K1A1SSXYY	SOLID	22.8 [580]	26.6 [676]	C5-FF21-1		
C5K2A1SPXYY	PLEXI	45.1 [1146]	26.6 [676]	C5-FF27-2		
C5K2A1SSXYY	SOLID	45.1[1146]	20.0 [0/0]	U3-FF21-2		
C5K3A1SPXYY	PLEXI	67.5 [1715]	26.6 [676]	C5-FF27-3		
C5K3A1SSXYY	SOLID	67.5[1715]	26.6 [676]	C5-FF27-3		
C5K1B1SPXYY	PLEXI	22 0 [500]	20 4 [772]	C5-FF31-1		
C5K1B1SSXYY	SOLID	22.8 [580]	30.4 [773]	C5-FF31-1		
C5K2B1SPXYY	PLEXI	45.1 [1146]	30.4 [773]	C5-FF31-2		
C5K2B1SSXYY	SOLID	45.1[1146]	30.4 [773]	C5-FF31-2		
C5K3B1SPXYY	PLEXI	67 5 [4745]	20 4 [772]	C5-FF31-3		
C5K3B1SSXYY	SOLID	67.5 [1715]	30.4 [773]	C5-FF31-3		
X = SUFFIX WITH V FOR VENEER FINISH, SUFFIX WITH H FOR HPL FINISH						

YY = COLOR SELECTION; REFER TO WWW.LEGRANDAV.COM FOR OPTIONS.



TO INSIDE OF DOOR

- 1.00 [25]

SIDE VIEW

ACCESSORY PART ACCESSORY COLOR CODE NUMBER **TYPE** BLACK ACC-LOCK1-BK LOCK MODERN ALUMINUM ACC-LOCK1-MA LOCK (MATTE FINISH) LOCK WHITE ACC-LOCK1-WH MODERN ALUMINUM ACC-HANDLE1-MA **HANDLE** (MATTE FINISH)

>
/

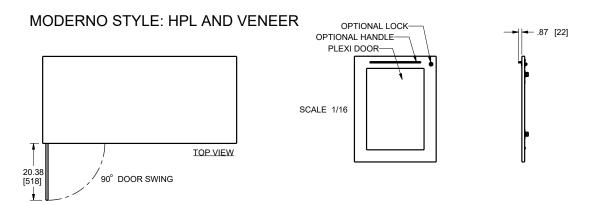
REAR VIEW

- NOTE(S): 1) ALL DIMENSIONS SHOWN IN FORMAT: INCHES [MILLIMETERS]
- 2) TO ORDER, FULL PART NUMBER MUST BE GENERATED AT WWW.LEGRANDAV.COM.
- 3) 2 BAY CREDENZAS HAVE A LEFT AND RIGHT DOOR BY DEFAULT, 3 AND 1 BAY CREDENZAS HAVE LEFT DOORS BY DEFAULT

C5 SERIES MODERNO STYLE

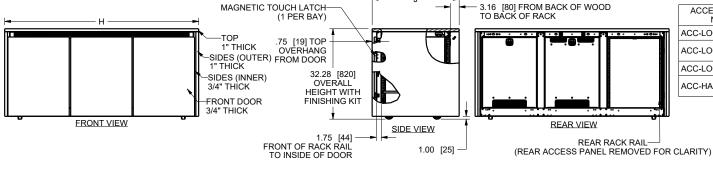
BASIC DIMENSIONS





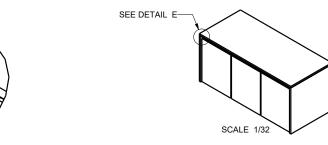
FINISHING KIT NUMBER	DOOR TYPE	"H" WIDTH	"J" DEPTH	COMPATIBLE WITH	
C5K1A1MPXYY	PLEXI	24.9 [632]	27.3 [694]	C5-FF27-1	
C5K1A1MSXYY	SOLID	24.9 [032]	27.3 [694]	C5-FF27-1	
C5K2A1MPXYY	PLEXI	47.2 [1199]	27.3 [694]	C5-FF27-2	
C5K2A1MSXYY	SOLID	47.2[1199]	27.3 [094]	C5-FF27-2	
C5K3A1MPXYY	PLEXI	69.6 [1768]	27.3 [694]	C5-FF27-3	
C5K3A1MSXYY	SOLID	09.0 [1700]	27.3 [094]	00-1 F27-3	
C5K1B1MPXYY	PLEXI	24.9 [632]	31.1 [790]	C5-FF31-1	
C5K1B1MSXYY	SOLID	24.9 [032]	31.1[/90]	C5-FF31-1	
C5K2B1MPXYY	PLEXI	47.2 [1199]	31.1 [790]	C5-FF31-2	
C5K2B1MSXYY	SOLID	47.2[1199]	31.1[/90]	C5-FF31-2	
C5K3B1MPXYY	PLEXI	60 6 [4760]	24.4.[700]	C5-FF31-3	
C5K3B1MSXYY	SOLID	69.6 [1768]	31.1 [790]	C5-FF31-3	

X = SUFFIX WITH V FOR VENEER FINISH, SUFFIX WITH H FOR HPL FINISH YY = COLOR SELECTION; REFER TO WWW.LEGRANDAV.COM FOR OPTIONS.



ACCESSORY PART NUMBER	ACCESSORY TYPE	COLOR CODE
ACC-LOCK1-BK	LOCK	BLACK
ACC-LOCK1-MA	LOCK	MODERN ALUMINUM (MATTE FINISH)
ACC-LOCK1-WH	LOCK	WHITE
ACC-HANDLE1-MA	HANDLE	MODERN ALUMINUM (MATTE FINISH)





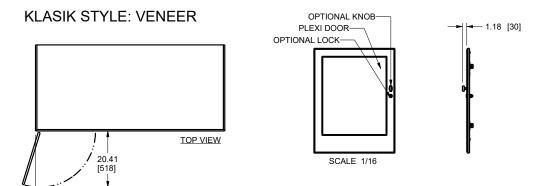
- NOTE(S): 1) ALL DIMENSIONS SHOWN IN FORMAT:
- INCHES [MILLIMETERS]
 2) TO ORDER, FULL PART NUMBER MUST BE GENERATED AT WWW.LEGRANDAV.COM.
- 3) 2 BAY CREDENZAS HAVE A LEFT AND RIGHT DOOR BY DEFAULT, 3 AND 1 BAY CREDENZAS HAVE LEFT DOORS BY DEFAULT

C5 SERIES KLASIK STYLE

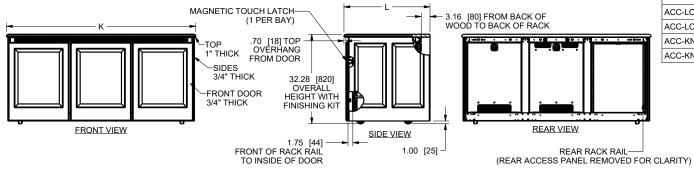
BASIC DIMENSIONS

5.64 [143]



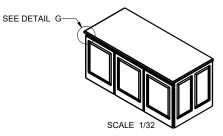


FINISHING KIT NUMBER	DOOR TYPE	"K" WIDTH	"L" DEPTH	COMPATIBLE WITH		
C5K1A1KPVYY	PLEXI	23.6 [600]	27.2 [691]	C5-FF27-1		
C5K1A1KSVYY	SOLID	23.0 [000]	27.2 [091]	C3-FF27-1		
C5K2A1KPVYY	PLEXI	46.0 [4460]	27.0 [604]	OF FF27.2		
C5K2A1KSVYY	SOLID	46.0 [1169]	27.2 [691]	C5-FF27-2		
C5K3A1KPVYY	PLEXI	68.3 [1735]	27.2 [691]	C5-FF27-3		
C5K3A1KSVYY	SOLID	00.3 [1735]	27.2 [691]	03-1 F27-3		
C5K1B1KPVYY	PLEXI	23.6 [600]	31.1 [790]	C5-FF31-1		
C5K1B1KSVYY	SOLID	23.0 [600]	31.1[/90]	C5-FF31-1		
C5K2B1KPVYY	PLEXI	46.0 [4460]	24.4.[700]	OF FF24 2		
C5K2B1KSVYY	SOLID	46.0 [1169]	31.1 [790]	C5-FF31-2		
C5K3B1KPVYY	PLEXI	60 2 [4725]	24.4.[700]	C5-FF31-3		
C5K3B1KSVYY	SOLID	68.3 [1735] 31.1 [790] C5-FI				
YY = COLOR SELECTION; REFER TO WWW.LEGRANDAV.COM FOR OPTIONS.						



ACCESSORY PART NUMBER	ACCESSORY TYPE	COLOR CODE
ACC-LOCK1-SN	LOCK	SATIN NICKEL
ACC-LOCK1-CB	LOCK	CLASSIC BRONZE
ACC-KNOB1-CN	KNOB	CLASSIC NICKEL
ACC-KNOB1-CB	KNOB	CLASSIC BRONZE





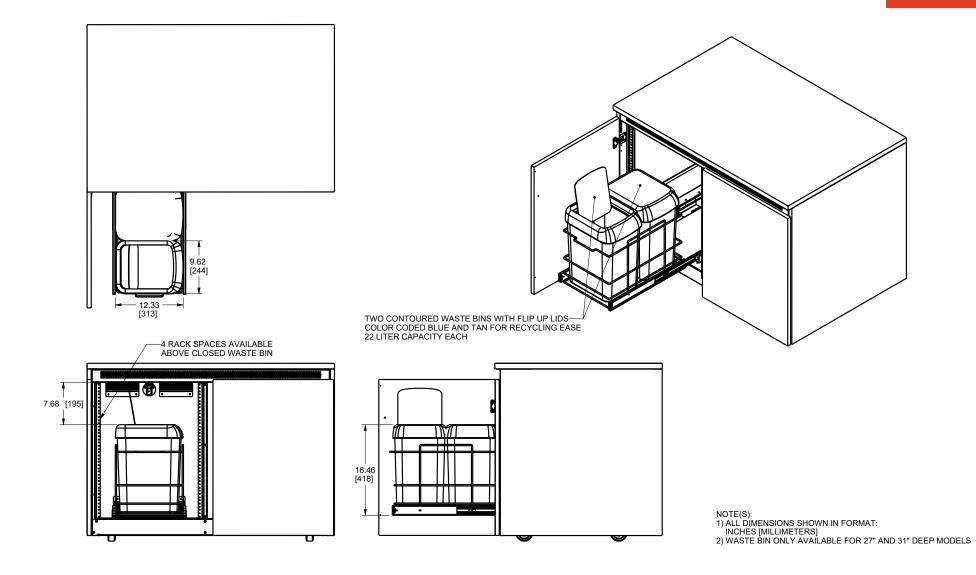
- NOTE(S):

 1) ALL DIMENSIONS SHOWN IN FORMAT:
 INCHES [MILLIMETERS]

 2) TO ORDER, FULL PART NUMBER MUST BE GENERATED
 AT WWW.LEGRANDAV.COM.

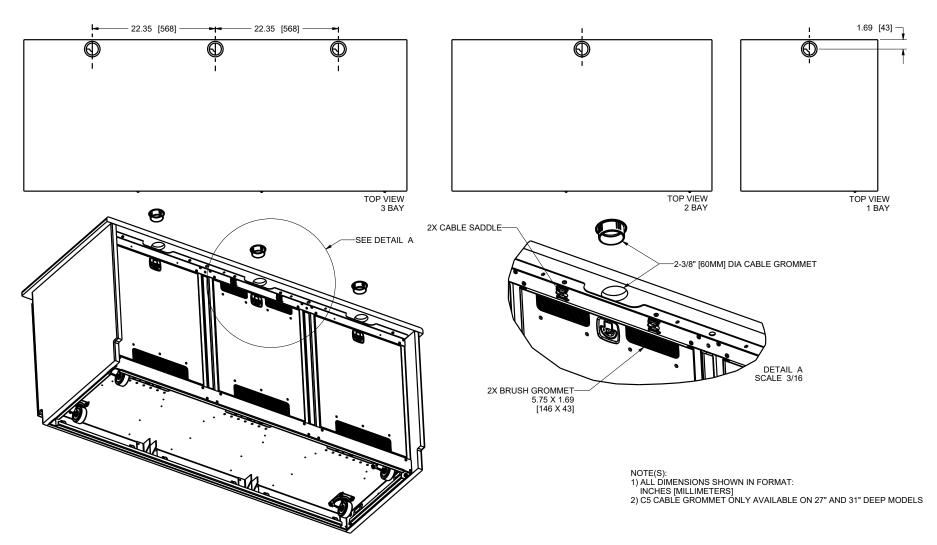
 3) 2 BAY CREDENZAS HAVE A LEFT AND RIGHT DOOR BY DEFAULT,
 3 AND 1 BAY CREDENZAS HAVE LEFT DOORS BY DEFAULT,



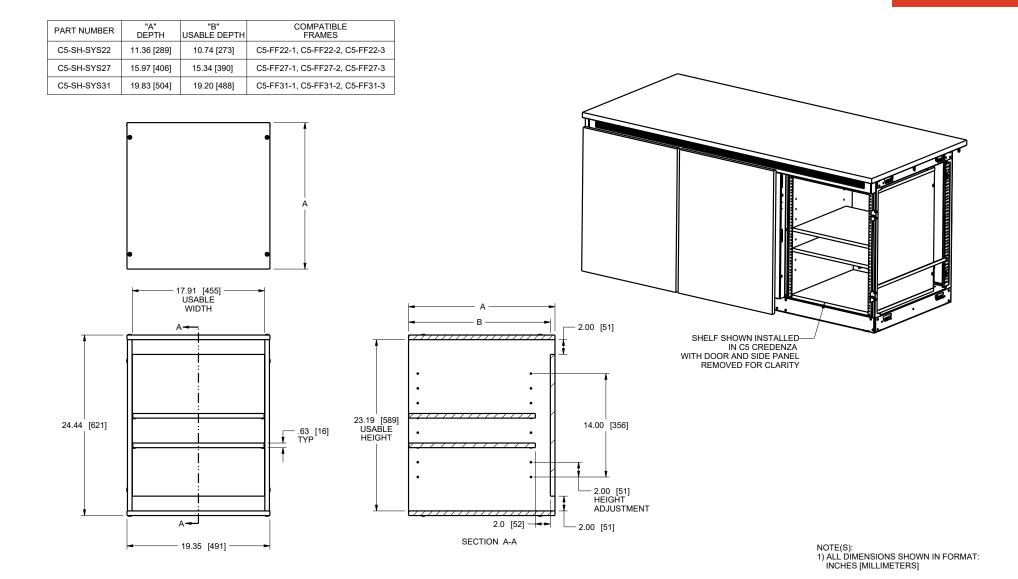




PART NUMBER	RESPECTIVE WOOD FINISH
C5-CG-H	HPL
C5-CG-V	VENEER



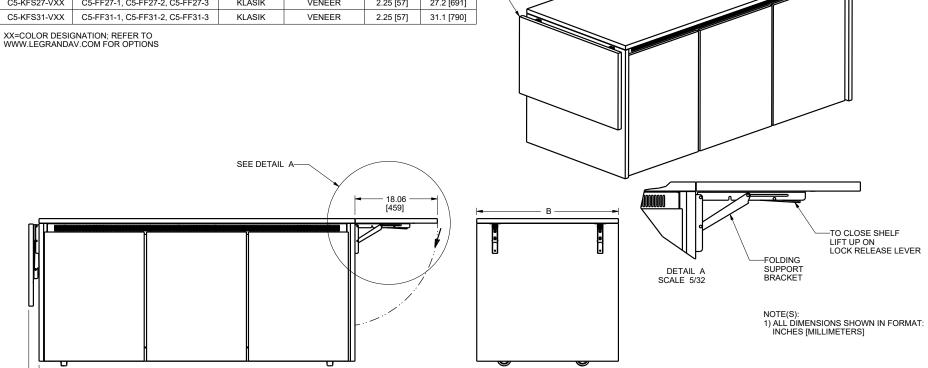




BASIC DIMENSIONS

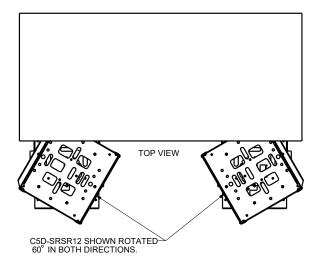


PART NUMBER	COMPATIBLE FRAMES	COMPATIBLE STYLES	COMPATIBLE FINISH TYPE	"A" OVERHANG	"B" DEPTH
C5-MFS27-VXX	C5-FF27-1, C5-FF27-2, C5-FF27-3	MODERNO	VENEER	2.25 [57]	27.3 [694]
C5-MFS31-VXX	C5-FF31-1, C5-FF31-2, C5-FF31-3	MODERNO	VENEER	2.25 [57]	31.1 [790]
C5-MFS27-HXX	C5-FF27-1, C5-FF27-2, C5-FF27-3	MODERNO	HPL	2.25 [57]	27.3 [694]
C5-MFS31-HXX	C5-FF31-1, C5-FF31-2, C5-FF31-3	MODERNO	HPL	2.25 [57]	31.1 [790]
C5-SFS27-VXX	C5-FF27-1, C5-FF27-2, C5-FF27-3	SOTA	VENEER	2.25 [57]	26.6 [676]
C5-SFS31-VXX	C5-FF31-1, C5-FF31-2, C5-FF31-3	SOTA	VENEER	2.25 [57]	30.4 [773]
C5-SFS22-HXX	C5-FF22-1, C5-FF22-2, C5-FF22-3	SOTA	HPL	2.25 [57]	21.9 [557]
C5-SFS27-HXX	C5-FF27-1, C5-FF27-2, C5-FF27-3	SOTA	HPL	2.25 [57]	26.6 [676]
C5-SFS31-HXX	C5-FF31-1, C5-FF31-2, C5-FF31-3	SOTA	HPL	2.25 [57]	30.4 [773]
C5-KFS27-VXX	C5-FF27-1, C5-FF27-2, C5-FF27-3	KLASIK	VENEER	2.25 [57]	27.2 [691]
C5-KFS31-VXX	C5-FF31-1, C5-FF31-2, C5-FF31-3	KLASIK	VENEER	2.25 [57]	31.1 [790]

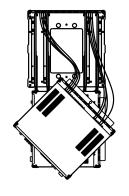


SAME SHELF CAN BE LOCATED-ON THE LEFT OR RIGHT SIDE OF CREDENZA

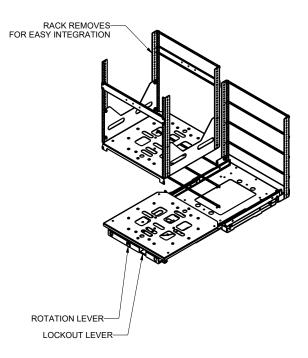




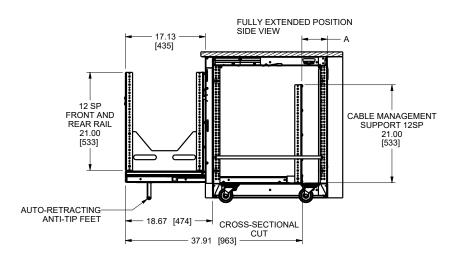
FOR EASY INSTALLATION AND SERVICING LOCKS IN PLACE 0° AND 60° TOP VIEW

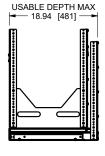


"A" RACK RAIL AND REAR FRAME PART NUMBER ACCESS PANEL DISTANCE C5-FF27-3, C5-FF27-2, C5-FF27-1 1.55 [40] C5-FF31-3, C5-FF31-2, C5-FF31-1 5.41 [138]



IT IS RECOMMENDED THAT THE FRONT DOOR BE REMOVED TO PROVIDE REAR ACCESS WHEN EXTENDING AND ROTATING THE RACK BAY.





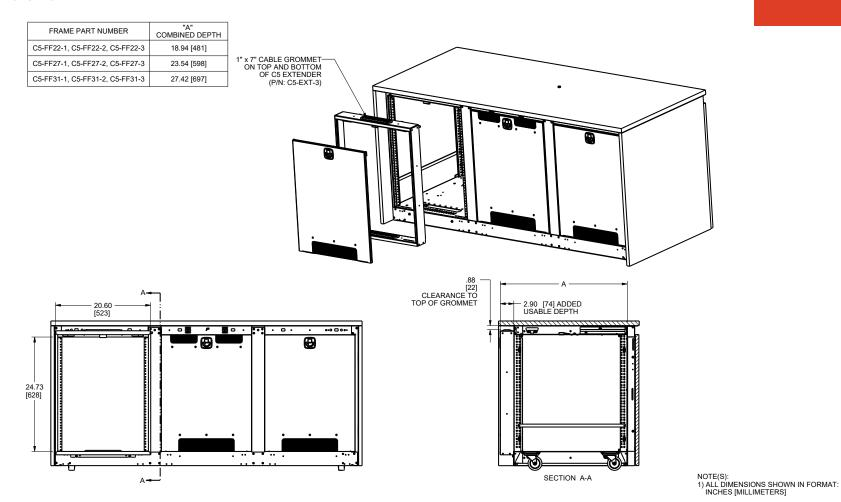
CLOSED POSITION SIDE VIEW

- NOTE(S): 1) ALL DIMENSIONS SHOWN IN FORMAT: INCHES [MILLIMETERS]
- 2) C5D-SRSR12 ONLY AVAILABLE FOR 27" AND 31" DEEP MODELS

C5 SERIES ADJUSTABLE RAIL BRACKET

MIDDLE ATLANTIC.

BASIC DIMENSIONS



LEGRAND | AV COMMERCIAL BRANDS

Rev B

C2G | Chief | Da-Lite | Luxul | Middle Atlantic | Vaddio | Wiremold